

For Lease

Leeds Park | 4500 Leeds Ave NorthCharleston,SouthCarolina29405



For More Information, Contact:

Alan Bolduc, CCIM, SIOR Senior Vice President Industrial & Investment Services O 843.725.7200 C 843.860.9566 alan.bolduc@avisonyoung.com

Courtney L. Marous

Associate Industrial & Investment Services O 843.725.7200 C 216.570.0910 courtney.marous@avisonyoung.com



Snapshot

Property Address Property Type(s) Zonina

Total Site Area
Total Building Area

Tenancy Status

Current Availability

4500 Leeds Avenue, North Charleston, SC 29405 USA Manufacturing, Assembly, Warehouse, R&D, Flex-Office Heavy Industrial (M1-M2) City of North Charleston

+/- 80 acres +/- 1.057.000 sf

Multiple For Lease

+/- 25,000 to 166,100 sf (see leasing plan & contact for details)

Contact Information

Alan Bolduc, CCIM, SIOR Senior Vice President C 843.860.9566 alan.bolduc@avisonyoung.com Courtney L. Marous
Associate
C 216.570.0910
courtney.marous@avisonyoung.com

Avison Young 1315 Ashley River Road Charleston, SC 29407 O 843.725.7200 F 843.725.7201 www.avisonyoung.com

Offering

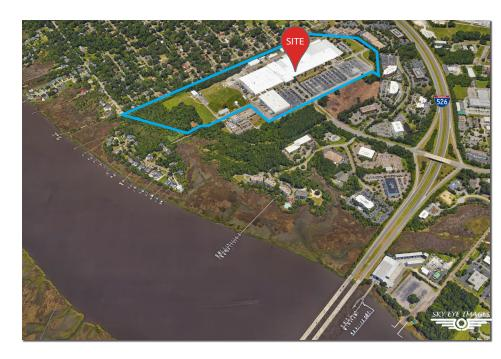
Welcome to Leeds Park | an International Commerce Center

Leeds Park is a long standing Multi-Tenant Manufacturing Facility, accommodating a wide range of users from Light, Heavy, and High-Tech Manufacturing, and Assembly, to simple warehouse needs. The site consists of multiple buildings totaling +/-1,057,000 sf on approximately 80 acres in the heart of the Charleston-North Charleston metro. This site is ideally located within minutes of the Charleston International Airport, Boeing, South Carolina Port Terminals, and the automotive market sectors.

The value proposition for any manufacturer is significant given the conditioning of the space, and the infrastructure provided, not to mention its immediate access to the interstate system.

Home to MAHLE Behr, Cummins Inc., Gear Design Manufacturing (Previously TorqTek) a subsidiary of Metaldyne (MPG), The WorldTrade Center Charleston, the Charleston Metro Chamber of Commerce, Limestone College, and many other users. Leeds Park offers a truly global environment and an enviable location for many International Trade, Manufacturing, Engineering, R&D and Assembly users.

Visit Leeds Park Online: www.LeedsPark.com



Leasing Plan | Current Availability

Space	Status	Min Divisible	Max Contiguous	Rate
(A)	Available Now	36,442 sf	45,654 sf	\$10.95/sf/yr MG*
(C1)	Available Oct. 2017	25,000 sf	86,100 sf	\$10.95/sf/yr MG*
(C2)	Available Oct. 2017	25,000 sf	25,000 sf	\$10.95/sf/yr MG*

^{+/- 156,754} sf total

^{*} Additional office and flex spaces also available, contact for details



LEEDS PARK LEASING AVAILABILITY & TENANT STACKING PLAN

As of May 5, 2017



Key Features

- Spaces ranging from 25,000 to 50,000 sf available now options for future expansion
- Parking for over 1,300 cars and overnight parking for up to 10 tractor trailers
- Secured site with 24/7 On-Site Security
- ► Fully conditioned (HVAC 100%) and offers exorbitant power, compressed air, and other heavy utilities to support all types of manufacturing users
- Recent and ongoing improvements for energy efficiency, facility updates, and Tenant Improvement requests
- Access to additional drive in doors and loading docks, as well as shipping/receiving and other 3PL services provided by DSV Road Inc.
- Additional lab, office, warehouse, outside storage and flex spaces available
- ► Economic Development Credits may apply
- Foreign Trade Zone (FTZ) Designation Available http://www.scspa.com/cargo/logistics/foreign-trade-zones-ftzs/





Industrial Facility Amenities

- ✓ HVAC 100% throughout Core Facility
- ✓ Heat treatment system on site and in use
- ✓ 3 Phase Power. Main feed to property is 24,000 Volts, distributed to three main branches serving five substations- 2,000 to 5,000 KVA each
- On-Site Wastewater treatment facility
- Natural Gas
- Compressed Air

On-Site Campus Amenities

- Cafeteria and On-Site Dining Services
- Conference and training rooms available to all tenants
- ✓ On-Site Maintenance Team
- ✓ On-site Medical services
- ✓ 24/7 On-Site Security

Building Specifications Overview

Property Address 4500 Leeds Avenue North Charleston, South Carolina 29405 USA

Property Type(s) Manufacturing, Assembly, Warehouse, R&D, Flex-Office

County Charleston, SC

Municipality City of North Charleston

Zoning Heavy Industrial (M1) in the City of North Charleston

Tax Map ID(s) 410-00-005 & 410-00-00-081

Previous Use Manufacturing
Ownership Type Private
Tenancy Multiple
Approximate Year Built 1964

Total Building Area +/- 1,057,000 sf Site Size: +/- 79.26 acres

Total # of Buildings on Site 11 Total # of Stories 2

Building Dimensions Irregular, see floorplans

Building Slab/Foundation +6" reinforced concrete (+15.24cm)

Clearance Height Varies per space; whs space heights range 18' to 24'

Eave Height 18 ft (5.4864 meters)

Ceiling Height 23 ft at center (7.0104 meters)

Total # of Docks on Site 22 docks with levelers

Total # of Drive-Ins on Site 14 drive ins

Electrical Services 3-Phase Power Throughout. Main feed to property is 24,000 Volts, distributed to three main branches serving five substations - 2,000 to 5,000 KVA

each. Electrical service provided and serviced by SCANA, SCE&G *Economic credits may apply*

Fire Suppression System Wet system, coverage 100% throughout. Water for fire suppression system is supplied by the City of North Charleston via a 10" main line.

Additional back-up supply offered through 10,000 gallon water tower

Building Exterior Insulated metal panels on masonry and crete encasement with concrete floor. The floor in the Core Facility is concrete poured over metal deck

and bridged by structural steel floor beams

Roof Dow National/National Single Ply Membrane Roof; Insulated. Roof membrane on core facility and ancillary buildings were all replaced in March

2015

Parking Over 1,300 paved parking spaces (1.5 spaces per 1,000 sf) and paved truck parking to accommodate up to 10 tractor trailers. Overnight truck

parking allowed for Tenants in/outbound carriers

Laydown Yard Available Yes **Outside Storage** Yes

Passenger Elevators Yes, multiple

Freight Elevators Yes, one with maximum capacity 2,500lbs

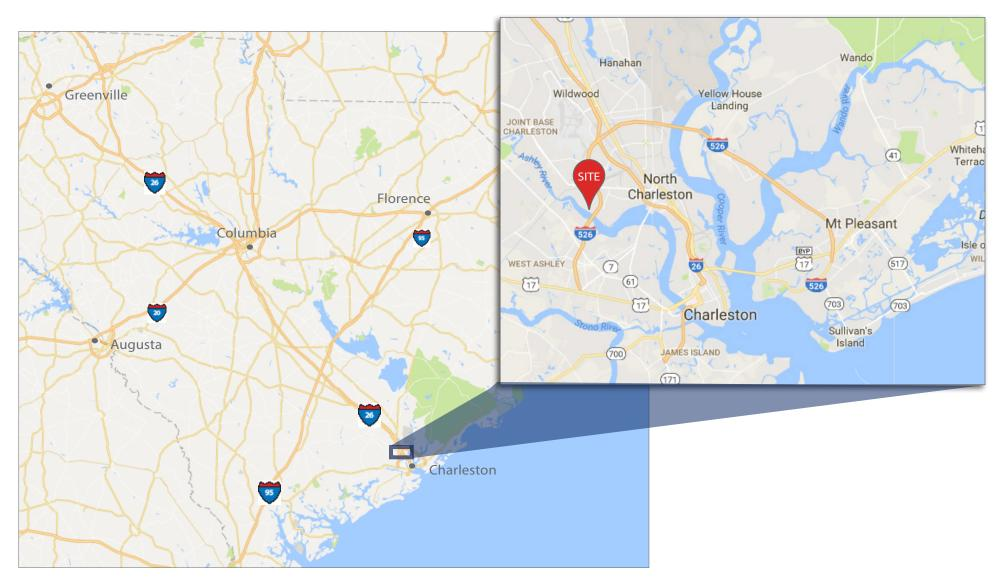
Cranes Existing cranes are owned by current tenants; contact for details and options

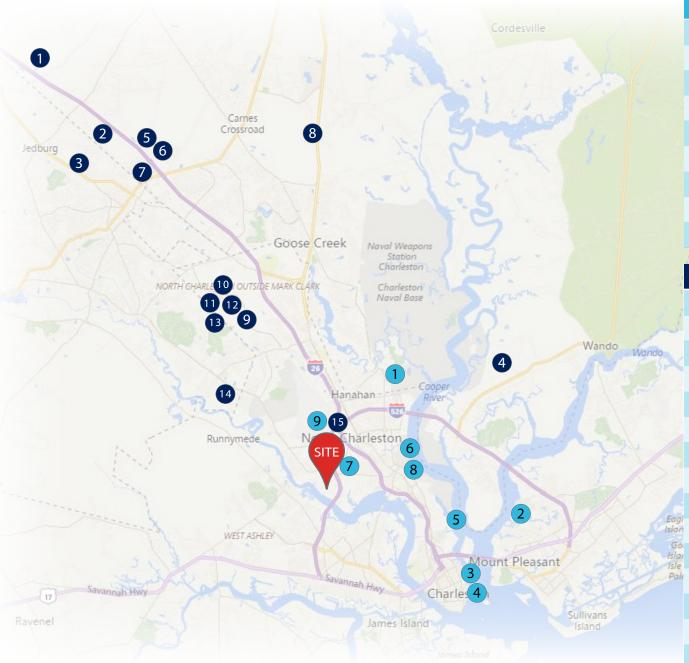
Property Address

4500 Leeds Avenue North Charleston, SC 29405

Location

Leeds Park is located between Leeds Avenue and I-526 (exit 14), and is 3.7 miles from the Charleston Airport.





Port, Rail & Air Terminals				
North Charleston Container Terminal	1			
Wando Welch Terminal	2			
Columbus Street Terminal	3			
Union Pier	4			
Veterans Terminal	5			
SPAWAR	6			
CSX Yard	7			
Norfolk Southern Yard	8			
Charleston International Airport	9			

Manufacturing & Distribution Centers				
Volvo	1			
Fruit of the Loom	2			
BAE Systems	3			
STOBA	4			
TBC Tire Kingdom	5			
Gerber Children's Wear Distribution Center	6			
Agro	7			
Google	8			
Wagner Systems	9			
Cummins	10			
Boeing Interiors	11			
Shimano	12			
Mercedes-Benz Vans	13			
Bosch	14			
Boeing Main	15			

(A) MANUFACTURING SPACE AVAILABLE NOW

Ideal manufacturing space available now for lease. Fully conditioned and offers exorbitant power, compressed air, ventilation, interior water access and floor drains; in addition to a variety of other heavy utilities and high end facility amenities to support all types of Manufacturing users.

Space (A) includes +/- 36,442 sf ideal manufacturing space with approx. 6,804 sf office area with a fully loaded kitchenette, high end finishes, and windows throughout. Flexible floor plan for easy space conversion.

Additional +/-8,928 sf open warehouse/staging area, with access to two new loading docks and one drive-in door. Additional docks and shipping-receiving and 3PL services available upon request. Additional office, Flex, Warehouse, and outside storage space are all also available.

Overview

Available Date Immediately

Lease Rate \$10.95 modified gross (MG)*

Total SF Available +/-45,370 sf Warehouse/Production Area +/-38,566 sf Finished Office Area +/-6,804 sf HVAC 100%

Primary Lighting Combination of T8, metal halide, and florescent lighting*

Column Spacing 25' x 50'

Ceiling Heights 20' to 22' Clear (WHS) *14.8' to HVAC Ducts

8' to 9' (Office)

Floor Load Capacity Contact

Shipping/Receiving Access to three (3) loading docks/truck bays with leveling

systems and one (1) 14' x 14' above grade door with concrete ramp to grade (DOCK 70). Potential for exclusive use of two (2) docks and one (1) drive-in; currently under construction.

Six (6) Overhead, Rolling Steel Doors (ORSD) with mechanical

openers

Features

Fully Loaded Kitchenette

Freight Ingress/Egress

- Exclusive Conference/Meeting/Training Rooms
- Flexible Layout and options for future expansion
- Access to multiple loading docks and drive-in doors
- Windows throughout office area and warehouse walls for additional lighting and improved work conditions







(C1) MANUFACTURING SPACE AVAILABLE OCT 2017

+/-86,100sf fully conditioned manufacturing space coming available in October 2017. Currently leased by Cummins, and most recently subleased by Wabco- this space is the ideal location for a manufacturer, assembly, or similar user.

Current space configuration is primarily open warehouse, and allows for a variety of layouts and users. Options to lease the entire space or subdivide into as small as 25,000sf. Contact for details.

Overview

Available Date October 2017
Total SF Available +/-86,100 sf
Warehouse/Production Area +/-85,500 sf
Finished Office Area +/-600 sf

Lease Rate: \$10.95 modified gross (MG)*

HVAC 100%

Primary Lighting Combination of metal halide, and florescent lighting*

Column Spacing 25' x 50

Ceiling Heights 20' to 22' Clear (WHS) *14.8' to HVAC Ducts

8' to 9' (Office)

Floor Load Capacity: Contact

Shipping/Receiving Access to three (3) loading docks/truck bays with leveling

systems and one (1) 14' x 14' above grade door with concrete

ramp to grade (DOCK 70).

Freight Ingress/Egress Six (6) Overhead, Rolling Steel Doors (ORSD) with mechanical

openers

Features

- Options to subdivide into as small as 25,000 sf
- Additional space available, ample room to expand
- Flexible Layout and options for future expansion
- Access to multiple loading docks and drive-in doors
- Ceiling Heights ranging from 20' to 22' Clear (WHS) *14.8' to HVAC Ducts







(C2) MANUFACTURING SPACE AVAILABLE OCT 2017

+/-25,000sf fully conditioned manufacturing space coming available in October 2017.

Current space configuration includes approximately 850sf finished office, with the balance open warehouse. Flexible floorplan and options to lease additional manufacturing, warehouse, flex, and office space. Contact for details.

Overview

Available Date October 2017
Total SF Available +/-25,000 sf
Warehouse/Production Area +/-24,150 sf
Finished Office Area +/-850 sf
HVAC 100%

Primary Lighting Combination of metal halide, and florescent lighting*

Column Spacing 25' x 50'

Ceiling Heights 20' to 22' Clear (WHS) *14.8' to HVAC Ducts

8' to 9' (Office)

Floor Load Capacity: Contact

Shipping/Receiving Access to three (3) loading docks/truck bays with leveling

systems and one (1) 14' x 14' above grade door with concrete

Freight Ingress/Egress ramp to grade (DOCK 70).

Five (5) Overhead, Rolling Steel Doors (ORSD) with mechanical

openers

Features

- Additional space available, ample room to expand within the facility
- Flexible Layout
- Access to multiple loading docks and drive-in doors
- +/-850sf finished office







LEASING PLAN & CURRENT AVAILABILITY | FLEX SPACES

In addition to Manufacturing, Leeds Park offers a variety of Flex and Office space. Space sizes range from 2,000sf and up - with room for expansion. This is a unique opportunity and an ideal solution for a Lab, R&D, Engineering, Inspection/Quality, or a variety of other warehouse/flex users looking for secured space and other amenities typically unheard of in larger manufacturing buildings. Contact the Leeds Park listing team for the latest updates.

Flex Space Features

- Ideal lab/flex/storage space
- Flexible floor plans, proactive ownership
- Options for additional office and warehouse space
- Access to exterior drive-in doors and loading docks
- Multiple sinks, floor drains, ventilation, HVAC 100%, heavy power

(E) LIVE ENGINE ROOM

+/-2,000 flex space with dock access and two 10' x 10' rollup doors. Floor drains, ventilation, heavy power to space, compressed air, move-in ready offices/lab/workspace or warehouse storage.

(L) LAB/FLEX SPACE

+/- 3,000sf lab/flex space on the first floor, far right corner of Leeds Park Core Facility. Exterior access point via rear loading area; various ventilation components, compressed air, heavy power. Flexible options with room for future expansion. More than 12,000 sf open offices/workspace located on 2nd floor above (L) and adjoining Cummins offices. Contact for details.

*Available with 60 Days Notice

(H)"HUT" MANUFACTURING OFFICES

+/- 3,000sf office space located near Security Post 2. private entrance, move in ready, ample parking and natural light. Great space for manufacturing office team or other similar users.







REFERENCES & ADDITIONAL RESOURCES

Various information contained in this brochure was gathered from a list of the following companies, associations and resources below.

Leeds Park Property Website

https://leedspark.com

Avison Young Website

http://www.avisonyoung.com/offices/charleston

Sky Eye Images

www.skyeyeimages.net

MAHLE Behr Charleston Inc.

http://www.us.mahle.com

Cummins Inc.

www.cummins.com

The Phoenix Group

https://tpgpos.com

DSV Road Inc.

https://www.uti-ts.com

Charleston Metro Chamber of Commerce

http://www.charlestonchamber.net

Charleston Regional Development Alliance (CRDA)

http://www.crda.org

SC Council on Competitiveness

http://sccompetes.org

City of North Charleston


http://www.northcharleston.org/Business/Economic-Development/Incentives.aspx

SCSPA

http://www.scspa.com

South Carolina Maritime Association

http://www.maritimesc.org



4500 Leeds Ave North Charleston, South Carolina 29405

Conditions and Disclosures

The material contained in the marketing package is furnished solely for the purpose of considering the leasing of the Property described herein (the "Property") and is not to be used for any other purposes or made available to any other person without express written consent of Owner ("Owner") and Avison Young - South Carolina, Inc ("Avison Young"). This marketing package contains selected information pertaining to the Property and does not purport to be inclusive or to contain all of the information which Prospective Lessee may desire. The material in this marketing package has been compiled by Avison Young from sources considered reliable and has not been independently verified by Avison Young. Prospective Lessee should review all available documents and make its own conclusion. All square footage and acreage should be considered approximate and should be verified by Prospective Lessee.

Neither the Owner nor Avison Young, nor any of their respective officers, agents or employees, have made any representations or warranties, expressed or implied, as to the accuracy or completeness of the information contained herein, or any additional information provided. This marketing package is subject to prior placement, errors, omissions, changes or withdrawal without notice and does not constitute a recommendation, endorsement, or advice as to the advisability of leasing the Property described herein. The Owner reserves the right, at its sole discretion, to reject any or all offers to lease the Property and/or to terminate discussions with any Prospective Lessee, at any time, with or without notice. The Owner expressly reserves the right to lease the Property on any basis or using any criteria.

Agency

Avison Young is granted by Owner the sole and exclusive right to lease the real property. Avison Young represents the Owner. Refer to the South Carolina Real Estate Commission for explanation of Single Agency, Dual Agency and Designated Agency relationships.

Offering Process

Avison Young is pleased to present 4500 Leeds Avenue in North Charleston. Interested parties are encouraged to contact Avison Young for details, tour the property and obtain due diligence materials. Offers will be reviewed as they are received. Please do not contact Owner or Occupants.

Thank you.





1315 Ashley River Road Charleston, South Carolina 29407 O 843.725.7200 F 843.725.7201 Avison Young - South Carolina, Inc.

